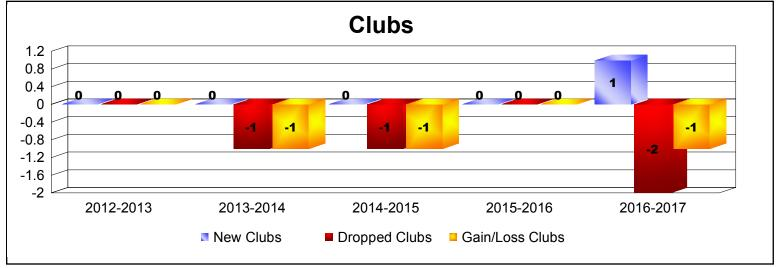
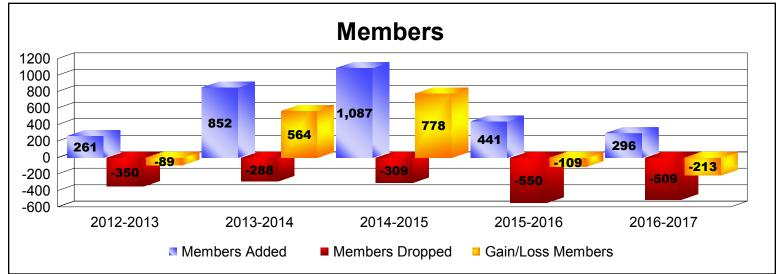
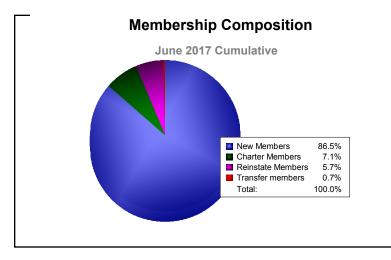
District 337 C

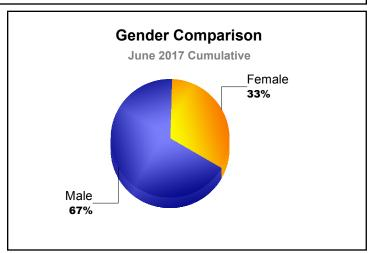
As of June 2017 Cumulative

Year	New Clubs	Dropped Clubs	Gain/ Loss Clubs	New Members	Charter Members	Reinstate Members	Transfer Members	Total Member Added	Total Members Dropped	Gain/ Loss Members
2012-2013	0	0	0	253	0	5	3	261	-350	-89
2013-2014	0	-1	-1	837	0	7	8	852	-288	564
2014-2015	0	-1	-1	1077	0	9	1	1087	-309	778
2015-2016	0	0	0	430	0	5	6	441	-550	-109
2016-2017	1	-2	-1	256	21	17	2	296	-509	-213
Average	0	-1	-1	571	4	9	4	587	-401	186









MBR0065 Page 1 of 1 7/21/2017 12:50:38PM